

GMT MONTHLY MEMBERSHIP PROGRESS REPORT

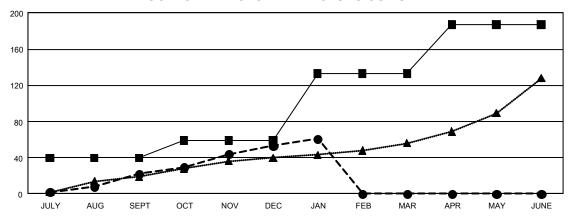
GAT Constitutional Area 3

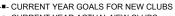
Results as of: 1/31/2024

REPORT DOES NOT INCLUDE CLUBS IN UNDISTRICTED AREAS.

	Club	s		Members					
	RESULTS FOR	R 2023-2024		RESULTS FOR 2023-2024					
QUARTER	NEW CLUB GOAL	NEW CLUBS	DROPPED CLUBS	QUARTER	MEMBER GROWTH NET GOAL	MEMBER GROWTH ACTUAL	DROPPED MEMBERS ACTUAL (including transfers)		
JULY/AUG/SEPT	40	22	38	JULY/AUG/SEPT	2,394	3,655	3,166		
OCT/NOV/DEC	19	31	70	OCT/NOV/DEC	2,611	3,700	5,910		
JAN/FEB/MAR	74	8	12	JAN/FEB/MAR	2,708	1,009	834		
APR/MAY/JUNE	54	0	0	APR/MAY/JUNE	2,654	0	0		

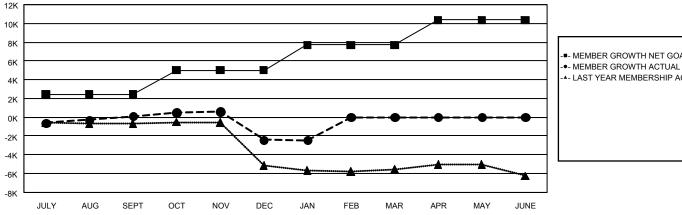
GOALS AND ACTUAL NEW CLUBS CUMULATIVE





•- CURRENT YEAR ACTUAL NEW CLUBS -- LAST YEAR ACTUAL NEW CLUBS

GOALS AND ACTUAL MEMBERS CUMULATIVE



-	Ν	ΛI	ΞΝ	ИE	3E	R	G	ŝR	C	٧	۷	Tŀ	Н	N	E	Т	G	(DA	L	

▲- LAST YEAR MEMBERSHIP ACTUAL

DROPPED CLUBS: 120		1,797 CLU MORE NE
DROPPED MEMBERS		
DECEASED	461	CLICK HER
CLUB CANCELLED	1,255	MEMBERS
OTHER	8,197	
TOTAL	9,913	

MBR0200

	1,797 CLUBS OF 4,305 ADDED 1 OR	GENDER DISTRIBUTION					
l	MORE NEW MEMBERS	MALE	47,091 (47.03%)				
┧		FEMALE	53,002 (52.93%)				
l							
	CLICK HERE FOR CUMULATIVE	TOTAL FAMILY UNIT	37,779				
	MEMBERSHIP DATA	FAMILY MEMBERS F	21,014				